
Motorised Cable Reels





Cavotec Specimas Cable Reels

The Cavotec Group

Cavotec is the name of a group of companies specialized in power supply technology for cranes and other industrial equipment. It is formed by 6 manufacturing "Centres of Excellence" located in Canada, France, Germany, Italy and Sweden and by 5 local manufacturing units located in Australia, China, Germany, Sweden and USA.

For distribution of their products and support to customers Cavotec has 22 sales companies which, together with a network of distributors, serve more than 30 countries on five continents. Each manufacturing company, no matter where it is located, aims at being a market leader in its field by providing innovative and reliable products to our customers.

Although they manufacture different products in different countries, they are globally supported and coordinated by the Cavotec Group in their product development and marketing activities.

Each sales company, and each distributor, has a policy aiming at better serving its local market with the full support of the Cavotec Group.

Our aim is to be local everywhere

Great emphasis is put in providing the highest quality not only in the selected products, but also in service and support to their customers. Our philosophy is to be local everywhere.

Our fields of activity are



Ports & Terminals



Mining & Tunnelling



Steel Mills & Aluminium plants



Airports



Energy & Offshore



Shipyards & Maritime Industry



General Industry & Automation

Cavotec Sales Companies

The products manufactured by Cavotec Specimas described in the following pages, as well as other quality products in the field of crane and power technology, are distributed around the world by the Cavotec sales companies and by a network of selected distributors.



Cavotec Specimas manufacturing facility near Milan.

Contents

Guidelines for cable reels selection page 6

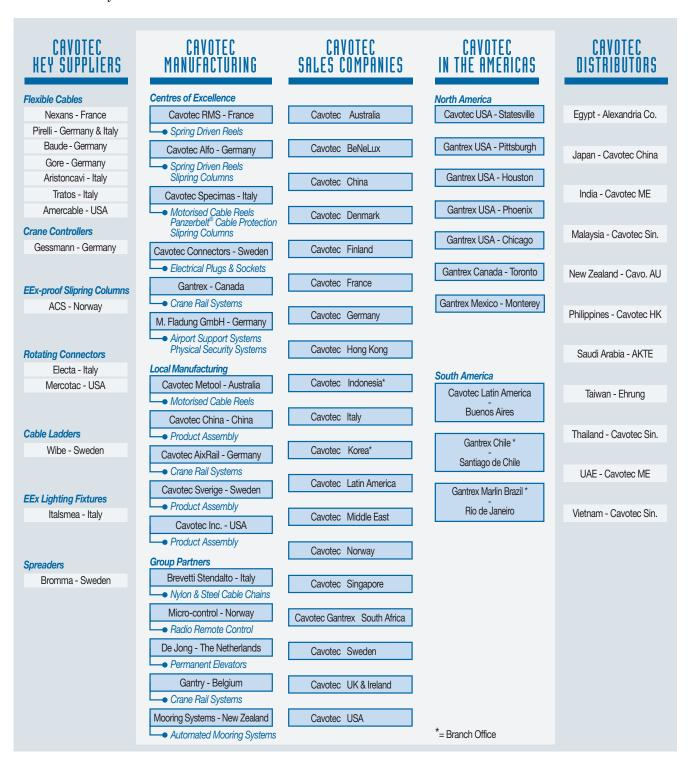
INTERMITTENT DUTY	
Cavotec Hydrodynamic System	page 10
Cavotec Pull & Store System	page 16

CONTINUOUS DUTY	
Cavotec Torque Motor System	page 18
Cavotec Torque Control (CTC)	page 22
Cavotec Spreader Reels	page 26

MAIN REEL COMPONENTS	
Collectors 600V/1kV	page 28
Medium Voltage Collectors	page 29
Fibre optic rotary accumulator	page 30
Cable Guides	page 31

Cavotec Group Organization

The graph on this page shows how the Cavotec Group is organised to support its customers around the world. In the centre we have placed the Cavotec manufacturing units, sales companies and Group Partners. On the sides we have placed our key suppliers and distributors. Their combined technological competence and common approach to the market are the secret of the ability of the Cavotec Group to provide specialised and direct assistance to its customers, no matter where they are located in the world.



Specimas is innovation

Milestones in innovation

- 1963 **Hydrodynamic Torque Unit**First motorised cable reel using standard squirrel cage motor.
- 1965 Adjustable Monospiral Drum First not fully welded and adjustable monospiral drum system.
- 1969 Modular Reel First motorised reel produced in separate sub-components.
- 1973 K-series signal collector Highly compact air insulated signal ring collector.
- 1975 Panzerflex® flexible cables
 Development of special reeling cable
 with Palazzo cable manufacturer.
- 1977 **Pull & Store® cable reel**First Pull & Store® cable reel system.
- 1978 Panzerbelt® cable protection
 First flexible cable protection system
 for crane applications (patented).
- 1980 **KK-Collectors**State of the art collector for harbour cranes.
- 1982 **Kp-brush system**First multi-contact brush gear for cable reel collectors and slipring assemblies.
- 1986 Electro-magnetic reel
 Introduction of electro-magnetic
 clutch designed especially for cable
 reel applications.
- 1992 **FO-Fibre optic rotary device**Planetary fibre optic accumulator device (patented).
- 1993 **T-series gear-boxes**Compact and cost-efficient gear-box for continuous duty applications.
- 1994 Super Panzerbelt® (patented)
- 1994 New Permanent Magnet Clutch design (patented)
- 1995 CTC Cavotec Torque Control CTC technology for direct torque control of high speed cable reels.
- 1995 Marine Propulsion Sliprings
- 1996 Spreader reels
- 2001 IReel New vertical reel design Special vertical reel to work with Smart Spreaders
- 2002 Cavotec Airport Caddy
- 2003 Alternative Maritime Power Supply Systems

Specimas history.

Specimas was started in 1963 in Milan by Vittorio Baldoni, a creative Italian engineer who has given an acknowledged contribution to technological development in the field of motorised cable reels. The first customer of the company was Potain, the French world market leader in tower cranes, which is still today a key-customer after having purchased many thousands of Specimas reels.

Thanks to its highly innovative engineering ideas, Specimas became famous quickly: a tradition which has been kept alive through the years by more than 20 major innovations in cable reel technique, including wellknown concepts such as Hydrodynamic torque units, Pull & Store reels, Panzerbelt® cable protection system, and multi-contact brush-gear for collectors. The first Cavotec company was incorporated in Sweden in 1974 as the distributor of Specimas and other electrical equipment, concentrating in power supply for mining and tunnelling, as well as crane equipment.

Ten years later in 1984, Cavotec AB, which in the meantime had become one of the major distributors of Specimas products, purchased Specimas. At this point it was decided to develop Specimas as a manufacturing company specialized in cable reels, while Cavotec concentrated in establishing a network of Cavotec sales and service companies for its world-wide marketing activities.

In 1990 the Cavotec Group purchased the cable reel manufacturing company CTA in Italy and established in Sweden Power Connectors AB, a company devoted to the production of industrial plugs & sockets. In 1997 the Group acquired Alfo GmbH, a German spring reel manufacturer, and in 1999 RMS S.A., a French hose reel manufacturer. In 2001 Specimas changed its name to Cavotec Specimas. In the year 2002 the Cavotec Group acquired Gantrex USA, a major American manufacturer of rail fastening systems. In 2004 the Cavotec Group became the majority shareholder in Fladung GmbH a world leader in airport support systems.

Potain tower crane - 1966



EELS002

Cavotec Specimas today:

a manufacturing company of the Cavotec Group

Cable reels manufactured by Cavotec Specimas are today at work in a number of ports, terminals, mines, tunnels and industries all over the world.

The small factory located just outside Milan, Italy, which started its operations in 1963, has grown into a modern, large factory of 5550 m². Local manufacturing facilities of Cavotec Specimas products have been organised in Australia, China, Sweden, UK and USA.

A number of high level qualified engineers and technicians are engaged in research and development with the aid of the most advanced CAD technology, which allows the company to maintain the innovative lead in its field. The range of Cavotec Specimas motorised cable reels has been enlarged to cover almost any application and requirement.

Cavotec Specimas also produces a complete line of slipring columns as well as the Panzerbelt®, an efficient and economic system for the protection of power cables in ports and terminals.

Cavotec Specimas is committed to quality in products as well as in service.

Its aim is to provide the highest quality standard, as confirmed by the ISO 9001 certificate received from TÜV, a well known German certification and approval organisation.

Specimas is an ISO 9001 certified company by TÜV since 1995.



Cavotec Specimas "pull & store" cable reels, Panzerflex cable and Panzerbelt cable protection system at Salalah Container Terminal in Oman.



Guidelines for cable reel selection

The correct selection of a motorised cable reel is of great importance. Cavotec and Cavotec Specimas engineers are at your disposal and will always assist in an accurate selection for each and every application.

Motorised cable reels are usually divided into applications for Horizontal and Vertical Reeling, and a distinction is made between Intermittent Duty and Continuous Duty applications.

For Intermittent Duty applications, Cavotec Specimas normally uses the *Hydrodynamic System*, which is particularly suitable for these applications due to its simplicity and high reliability. Compact design, even torque output in reeling and unreeling mode, standard motor and low maintenance are some of the features of this system leading to the production of many thousands of units in the past years. Normal torque outputs are 10-700 daNm with speeds from 10-60 m/min.

For **Continuous Duty** applications, Cavotec Specimas uses the new family of T-series gearboxes, which can be used with several drive systems. In order to optimise costs and technique, Cavotec Specimas uses different drive systems for different applications and sizes. Typical selections are:

Torque Motor

for small reels and slow speed applications (5-40 daNm and 0-60 m/min).

<u>Cavotec Torque Control (CTC)</u> for the largest reels (torque output 40-750 daNm).

Motorised cable reels normally consist of 5 main components, namely:

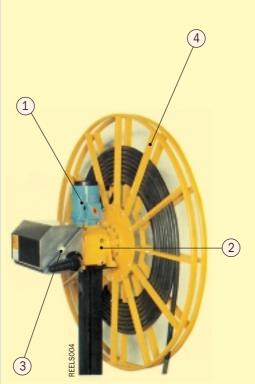
- 1. Motor (with drive)
- 2. Gearbox or Torque Unit
- 3. Collector
- 4. Drum
- 5. Cable guide

Cavotec Specimas reels can be fitted with different drums such as monospiral, random lay, parallel lay and Pull & Store configuration.

Collectors are available for low and high voltage, up to 20kV, with standard amperage capacities up to 2400 Amps. Motors are standard squirrel cage motors for all reels, except the torque motor reels. Motorised hose reels are also available in standard sizes for any pressures and for up to hose sizes 1/4" to 8".

Necessary data for correct reel selection

- 1. Type of equipment to be served
- 2. Working location
- 3. Cable characteristics (ø, weight, size)
- 4. Reeling length
- 5. Reeling speed
- 6. Acceleration time/deceleration time
- 7. Installation height
- 8. Ambient temperature
- 9. Motor voltage & protection
- 10. Other special requirements



1. Motor (with drive)

Standard squirrel cage motor, according to IEC Norms.
Alternatively, the cable reel can be supplied with a pneumatic or hydraulic motor.

2. Gearbox or Torque Unit

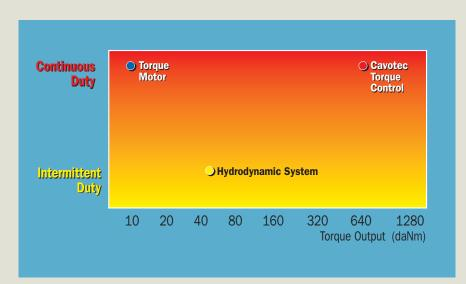
7 gearboxes and 8 torque units are available with variable output torque from 10-750 daNm

3. Collector

Standard sizes of collectors are available for power and signals, Current ratings vary from 10 to 2000 Amp, voltages from and voltages up to 20kV. We also manufacture custom-made collectors exceeding the above parameters.

4. Drum

Cavotec Specimas drums are composed of standard elements and can easily be adjusted to the required width. Standard drums sizes vary from 300 mm to 8500 mm diameter.

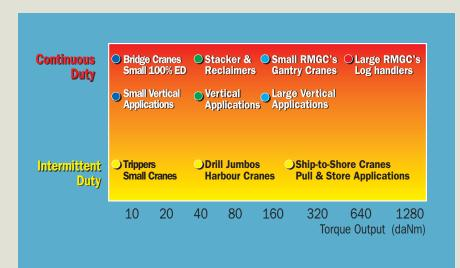


Range of Cavotec Specimas cable reel systems

The chart to the left shows the available Cavotec Specimas cable reel systems for Continuous Duty and Intermittent Duty applications and their normal working ranges.

For **Continuous Duty,** Cavotec Specimas can offer the following drives: Torque Motor and Cavotec Torque Control (CTC) - all using T-series gearboxes.

For **Intermittent Duty**, Cavotec Specimas offer its well-known Hydrodynamic System with a range of 8 torque units from 10 to 700 daNm. If oversizes these units can also be used for applications with higher duty cycles.

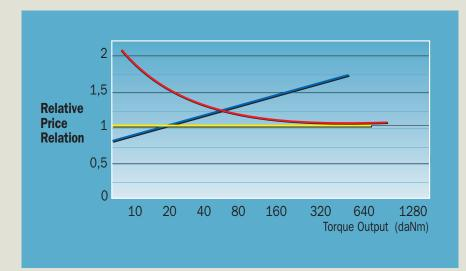


Typical cable reel applications

The chart to the left shows different typical cable reel applications related to the most suitable cable reel system and drive.

Cavotec Specimas designs and supplies a great variety of motorised cable reels for almost any application. Production is based on a large number of standard sub-components which can be combined easily in order to satisfy most needs and requirements.

Special designs are made on request.



Cost-efficiency of the Cavotec Specimas cable reel systems

Since reeling application parameters (eg. speed, cable size installation high) can vary greatly, it becomes necessary to use different systems and drives to satisfy all needs. These systems have also different cost-efficiencies, as illustrated in simple, but generalised terms, in the diagram to the left.

It is of great importance to choose the correct system for each application, in order to achieve optimal cost-efficiency. Our aim is to offer our customers the most suitable technical solution and the best quality at the lowest possible price.



CABLE HOSE REEL SELECTION SHEET NECESSARY DATA

Please fill out the from below to enable us to quote on your cable reel requirement

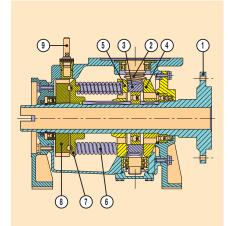
1)	Your contact details Company:		
	Contact person:		
	Telephone:	Facsimile:	
2)	Application description · Type of machine: · Machine application / use: · Working intensity (travel motors / hoist me		
3)	Ambient conditions · Temperature min/max: · Humidity: · Type of athmosphere:		%
4)	Cable/Hose details Nr. of conductors x Section of conductors / Nominal cable voltage / Hose pressure: Max. outside diameter (or dimensions if flater weight per metre (without fluid for hose) Maximum allowable safe continuous tensions. For hose application only: type of fluid:	nt type):	V/MPa mm Kg/m N
5)	Slipring data - Nr. of rings:		Amp
6)	Cable reel motor data - Voltage/frequency:		V/Hz

Hor	rizontal recove	ery	Vertical Recovery				
	Application	n configuration	(please tick the appropris	ite box)			
Feeding point f=		\$ \$ m	Load F=	*			
Mobile application	Stationary application		Vertical downwards	Vertical upwards			
(total runwa 10) Active reelin 11) Installation	runway th of equipment y length): g length: height of cable r ween drum centr	eel re and cable m	10) Active reeling le 11) Installation heig (total suspended to cable end): 12) Hoisting speed of 13) Acceleration time	ght of cable reel length from drum centre m of equipment: m/min			

14) Notes/Special requirements _____



Cavotec Hydrodynamic System



In the torque unit, represented in the sectional drawing above, the clutch is the main component which allows the constant torque output.

The bronze crown gear (3), driven by the motorised worm screw (2), is freely mounted on the drum shaft (1). Its surfaces are specially machined. The two friction plates (4,5) are mounted on both sides of the crown gear.

These are made of steel and are fixed to the drum shaft with a key.

The friction plates are also specially machined so that whilst turning, an oil film is created between the crown gear and the two plates, thus transmitting the torque to the drum shaft.

In order to adjust the clutch to obtain the required output, the torque unit has an adjustable spring assembly, which consists of the rear friction plate (5), a series of springs (6), the spring holder plate (7) and the torque regulating nut (8).

The rear friction plate is fixed to the drum

shaft with a key, but can slide along the shaft axis. The torque regulating nut is screwed onto the drum shaft and pushes against the spring holder plate through a series of steel balls.

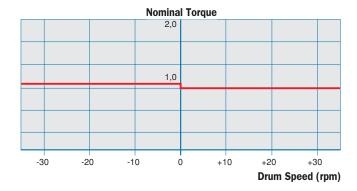
The torque can therefore be adjusted by placing the torque regulating key (9) upside down into the torque unit. With the torque regulating nut held in position, the drum can be turned manually, thus increasing or decreasing the pressure on the spring assembly, and thereby increasing or decreasing the torque output of the clutch to the necessary output level.

The Cavotec Specimas hydrodynamic torque unit was introduced to the market in 1963. At the time it was the only alternative cable reel system to the traditional torque motor reels, and it was the first system which used conventional squirrel cage electric motors. Still the most unique feature of the Cavotec Specimas hydrodynamic system is that its clutch is acting directly on the main drum shaft.

This gives an even torque output in reeling and unreeling modes, independently of clutch slip or reeling speed, thus assuring a long life for the cable.

The diagram below shows the typical torque/slip diagram for a hydrodynamic torque unit with an unbeaten even torque output. The torque variation due to slip or reeling speed does not exceed 5-10% depending on the torque unit size.

Slip/torque diagram



An Atlas Copco drilling rig at work in a Swedish tunneling project, equipped with a Cavotec Specimas cable reel and Cavotec Connectors



Due to its unique patented design, the Cavotec Specimas hydrodynamic system provides a simple and rational solution for many cable and hose reel applications. The system is based on a torque unit in which reduction gear, clutch and brake are built into one closed unit.

It provides a constant torque output, allowing an even recovery of any type of cable.

The Cavotec Specimas hydrodynamic cable reel is driven by a standard squirrel cage motor but can also be supplied with a hydraulic or pneumatic motor.

Another major advantage is that the torque can easily be readjusted on site.

This way, the tension of the cable may be reduced or increased according to the actual requirements. Cavotec Specimas hydrodynamic cable reels are at work throughout the world on harbour cranes, container cranes, mining machines and mobile cranes.

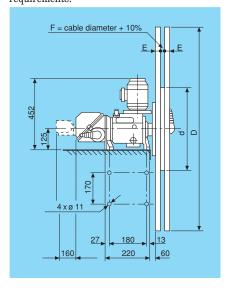
 $A\ Tamrock\ drill\ rig\ equipped\ with\ Cavotec\ Specimas\ cable\ and\ hose\ reels.$



Cavotec Specimas hydrodynamic cable and hose reels are used in mines and tunnels all over the world on drilling machines, loaders, scrapers, service vehicles, trippers, stackers, reclaimers and dredgers.

Hydrodynamic Reels — Low Voltage

Cavotec Specimas hydrodynamic reels are assembled from standard sub-components which can be combined to satisfy almost any cable or hose reel requirement. The following tables are therefore only giving a general idea of the existing range and sizes. Cavotec Specimas and Cavotec engineers are at your disposal for the correct choice to meet your specific requirements.



Torque unit 10.0

Reduction 1:42 Nominal torque 80 Nm weight: 35 kg

Motor (values for 400V, 50Hz) Flange Size 80				Collector 600 V, IP 55							
No. of poles/	kW	Amp	Reel spe (m/min)		Туре		Туре		K 12	K 412	K 424
rpm			d=300	d=500							
4/1410	0,75	2,1	32	53	N° rings		12	4	4		
6/920	0,55	1,8	21	35	Nominal amperage	Amp	30	120	240		
8/700	0,18	1,0	15	26	Continuous rating	Amp	16	60	120		
Motor weight: 9 Kg					Weight	Kg	9	8	TBC		

Drum d	imensions		Approximate	Monospiral reel							
D	d	E	weight (Kg)	Туре		Capacity (metres)					
700	300	20	15	10.0 M 307		7	6	9	9		
900	300	20	17	10.0 M 309		16	14	20	18	13	10
1000	500	40	20	10.0 M 510		18	15	22	20	15	12
1200	500	40	24	10.0 M 512		31	27	36	34	25	21
1400	500	40	28	10.0 M 514		46	40	54	51	38	32
1600	500	40	39	10.0 M 516		64	56	75	71	54	46
			ve an indication	Cable size n	nm²	7x 2,5	12x 2,5	4x 4	4x 6	4x 10	4x 16
			and size.	Outer diameter ~ n	nm	24	27	21	22	28	32
	Always ask Cavotec Specimas for a specific quotation.			Amperage rating ~ A	lmp	24	24	33	43	60	80
101 6				Weight ~ k	g	0,7	0,9	0,55	0,7	1,1	1,5

Torque unit 20.0 Reduction 1:60

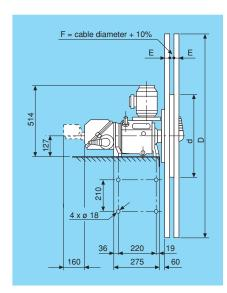
Reduction 1:60 Nominal torque 160 Nm weight: 55 kg

Motor (values for 400V, 50Hz) Flange Size 90				Collector 600 V, IP 55							
No. of poles/	kW	Amp	Reel spe (m/min)		Туре		Туре		K24	K 424	K 440
rpm			d=500	d=800							
4/1420	1,5	3,7	37	60	N° rings		24	4	4		
6/930	1,1	3,4	24	39	Nominal amperage	Amp	30	240	400		
8/700	0,55	2,3	18	29	Continuous rating	Amp	16	120	200		
Motor weight: 15 Kg				Weight	Kg	9	9	12			

Drum d	imensions	;	Approximate	Monospiral reel	Monospiral reel						
D	d	Е	weight (Kg)	Туре	Capacity (m	etres)					
1000	500	40	20	20.0 M 510	13 10	12					
1200	500	40	24	20.0 M 512	22 18	22					
1400	500	40	28	20.0 M 514	34 28	33 27					
1600	800	40	40	20.0 M 816	40 34	40 32	29	23			
1900	800	40	52	20.0 M 819	64 54	64 52	47	39			
2200	800	40	63	20.0 M 822	93 79	92 75	68	57			

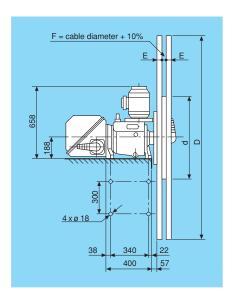
These tables only give an indication of general capacity and size.
Always ask Cavotec Specimas for a specific quotation.

Cable size		mm ²	18x	24x	4x			3x50
			2,5	2,5	16	25	35	3x10
Outer diameter	~	mm	31	35,6	31,2	37,1	40,3	46,7
Amperage rating	~	Amp	14,4	12,8	83	110	137	170
Weight	~	kg	1,27	1,67	1,47	2,16	2,72	3,4



Torque unit 40.0 Reduction 1:63 Nominal torque 320 Nm

weight: 125 kg



Motor (values for 400V, 50Hz) Flange Size 100/112					Collector 600V, IP 55				
No. of poles/	kW	Amp	Reel spe (m/min)		Туре	K 24	K 440	K 460	
rpm			d=800	d=1200					
4/1430	3,0	6,9	57	86	N° rings	24	4	4	
6/930	2,2	5,8	37	56	Nominal amperage Amp	30	400	600	
8/690	1,5	4,6	28	42	Continuous rating Amp	16	200	300	
Motor weight: 23/31 Kg					Weight Kg	9	12	35	

Drum o	dimensions	S	Approximate	Monospiral reel							
D	d	Е	weight (Kg)	Туре	Type Capacity (metres)						
1400	500	40	28	40.0 M 514	34 28	24	19	17	15		
1600	800	40	40	40.0 M 816	40 34	29	23	21	19		
1900	800	40	52	40.0 M 819	64 54	47	39	34	32		
2200	800	40	63	40.0 M 822	93 79	68	57	51	47		
2500	1200	60	136	40.0 M 1225	109 93	81	68	61	57		
2800	1200	60	148	40.0 M 1228	147 126	110	93	83	78		

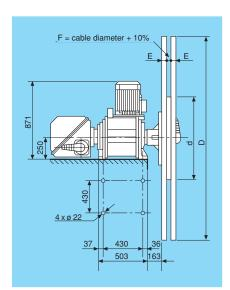
These tables only give an indication of general capacity and size. Always ask Cavotec/Cavotec Specimas for a specific quotation.

Cable size		mm ²	18x	24x	4x	3x50	T.	1
			2,5	2,5	35	3x10	3x16	3x16
Outer diameter	~	mm	31	35,6	40,3	46,7	51,4	54,2
Amperage rating	~	Amp	14,4	12,8	137	170	210	254
Weight	~	kg	1,27	1,67	2,72	3,4	4,4	5,5

Torque unit 120.0 Reduction 1:90

Nominal torque 1000 Nm

weight: 316 kg



Motor (va	lues for 400	ize 132	Collector 1000 V, IP 55						
No. of poles/	kW	Amp	Reel spe (m/min)		Туре		K 440	K 460	K 4121
rpm			d=1200	d=1500					
4/1440	7,5	16	60	75	N° rings		4	4	4
6/940	5,5	12,7	39	49	Nominal amperage	Amp	400	600	1200
8/710	3,0	9	29	37	Continuous rating	Amp	200	300	600
Motor weig	Motor weight: 50 Kg				Weight	Kg	12	35	48

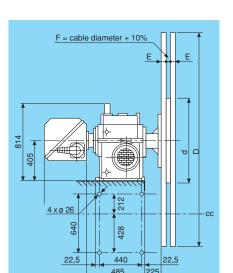
Drum	dimensions		Approximate	Monospiral reel	Monospiral reel						
D	d	Е	weight (Kg)	Туре	pe Capacity (metres)						
2200	800	40	63	120.0 M 822	68	57	51	47	40	39	
2500	800	40	75	120.0 M 825	93	78	70	65	56	54	
3100	1200	60	160	120.0 M 1231	142	120	107	101	88	85	
3800	1200	80	360	120.0 M 1238	230	196	176	165	144	139	
4000	1500	100	380	120.0 M 1240	246	209	188	177	155	149	
4300	1500	100	450	120.0 M 1543	292	249	224	211	184	178	

These tables only give an indication of general capacity and size.
Always ask Cavotec/Cavotec Specimas for a specific quotation.

Cable size		mm ²	4x 35	3x50 3x10	1	3x95 3x16		
Outer diameter	~	mm	40,3	46,7	51,4	54,2	61,1	62,9
Amperage rating	~	Amp	137	170	210	254	296	340
Weight	~	kg	2,72	3,4	4,4	5,5	6,8	7,94

Hydrodynamic Reels — Low Voltage

Torque unit 200.0/300.0 Reduction 1:186 / 1:237 Nominal torque 2000 / 2700 Nm weight: 610 kg



Motor (values for 400V, 50Hz) Flange Size 132							Collector 1000 V, IP 55					
No. of poles/	kW	Amp	Ree (m/i	l speed min)			Туре		K 440	K460	K4121	
rpm			d=1	500	d=2	000						
4	7,5	16,5	36	28	48	38	N° rings		4	4	4	
6	5,5	12,7	23	18	31	24	Nominal amperage	Amp	400	600	1200	
8	3	9	17	14	23	18	Continuous rating	Amp	200	300	600	
Motor weig	Motor weight: 50 kg						Weight	kg	12	35	48	

Drum dime	ensions		Approximate	Monospiral reel						
D	d	Е	Weight Kg	Type Capacity (metres)						
3500	1200	80	320	200.0/300.0 M1235	190 161	145 136	118	114		
3800	1200	80	360	200.0/300.0 M1238	230 196	176 165	144	139		
4300	1500	100	450	200.0/300.0 M1543	292 249	224 211	184	178		
5000	1500	100	640	200.0/300.0 M1550	352	317 300	262	254		
5500	2000	120	820	200.0/300.0 M2055		371 350	307	298		
6000	2000	120	1160	200.0/300.0 M2060		455 430	377	365		

These tables only give an indication of general capacity and size. Always ask Cavotec Specimas for a specific quotation.

Cable size			4x 35	3x50 3x10	3x70 3x16	3x95 3x16	3x120 3x25	3x150 3x25
Outer diameter	~	mm	40,3	46,7	51,4	54,2	61,1	62,9
Amperage rating	~	Amp	137	170	210	254	296	340
Weight	~	kg	2,72	3,4	4,4	5,5	6,8	7,94

Torque unit 550.0/700.0 Reduction 1:202/1:256 Nominal torque 4500/5700 Nm Weight: 1015 Kg

F = cable diameter + 10%	E
8xø28 090 200 090 25 470 25 520	cc 136,5

Motor (valu	Motor (values for 400V, 50Hz) Flange Size 132						Collector 1000 V, IP 55				
No. of poles/	kW	Amp	Reel (m/i	l speed min)			Туре		K 440	K460	K4121
rpm			d=2	000	d=3	000					
4	7,5	16,5	44	35	67	52	N° rings		4	4	4
6	5,5	12,7	29	23	43	34	Nominal amperage	Amp	400	600	1200
8	3	9	22	17	33	26	Continuous rating	Amp	200	300	600
Motor weig	Motor weight : 50 kg Weight				Weight	kg	12	35	48		

Drum dime	nsions		Approximate	Monospiral reel							
D	d	Е	Weight kg	Type Capacity (metres)							
6000	2000	100	1160	550.0/700.0 M2060	589 504	455 430	377	365			
6500	2500	120	1550	550.0/700.0 M2560	667 571	516 488	429	415			
6500	2500	120	1550	550.0/700.0 M2565	667 571	516 488	429	415			
7000	2500	120	2000	550.0/700.0 M2570	681	615 581	511	496			
7300	2500	150	2500	550.0/700.0 M2573		678 641	564	547			
7300	3000	150	2500	550.0/700.0 M3073		640 605	533	516			

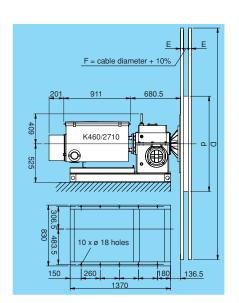
These tables only give an indication of general capacity and size. Always ask Cavotec Specimas for a specific quotation.

	Cable size		mm ²	4x 35	3x50 3x10	3x70 3x16	3x95 3x16	3x120 3x25	3x150 3x25
	Outer diameter	~	mm	40,3	46,7	51,4	54,2	61,1	62,9
	Amperage rating	~	Amp	137	170	210	254	296	340
ĺ	Weight	~	kg	2,72	3,4	4,4	5,5	6,8	7,94

Hydrodynamic Reels — Medium Voltage

Torque unit 200.0/300.0

Reduction 1:186 / 1:237 Nominal torque 2000 / 2700 Nm weight: 610 kg



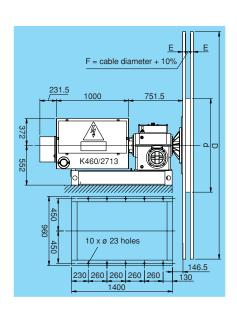
Motor (va	lues for 4	00V, 50Hz)	Flan	ge Size 1	.32		Collector MV,	IP 55				
No. of poles/	kW	Amp	Reel (m/r	speed nin)			Туре		K460/2710	K460/2713	K460/4522	
rpm			d=1	500	d=2	000						
4	7,5	16,5	36	28	48	38	Nominal voltage	kV	6	10	20	
6	5,5	12,7	23	18	31	24	Max. voltage	kV	7,2	12	24	
8	3	9	17	14	23	18	N° rings		4	4	4	
							Nominal amperage	Amp	600	600	600	
							Continuous rating	Amp	300	300	300	
Motor wei	ght: 50 k	g					Weight (basement included)	kg	190	210	350	

Drum dime	ensions		Approximate	Monospiral reel	Monospiral reel						
D	d	Е	Weight kg	Type Capacity (metres)							
3500	1200	80	320	200.0/300.0 M1235	145 98 13	36 96	104	94			
3800	1200	80	360	200.0/300.0 M1238	176 120 16	55 118	127	115			
4300	1500	100	450	200.0/300.0 M1543	224 154 21	LO 151	163	147			
5000	1500	100	640	200.0/300.0 M1550	318 219 29	99 216	233	211			
5500	2000	120	820	200.0/300.0 M2055	372 258 35	50 254	273	248			
6000	2000	120	1160	200.0/300.0 M2060	456 317 42	29 312	336	305			

These tables only give an indication of general capacity and size. Always ask Cavotec Specimas for a specific quotation.

Ca	able size		mm²	3x353x120 3x103x25				3x50 3x10
Ou	ıter diameter	~	mm	40,3 46,7	51,4	54,2	61,1	62,9
An	nperage rating	~	Amp	137 170	210	254	296	340
We	eight	~	kg	2,72 3,4	4,4	5,5	6,8	7,94

Torque unit 550.0/700.0 Reduction 1:202; 1:256 Nominal torque 4500Nm; 5700 Nm Weight: 1015 kg



Motor (val	ues for 40	00V, 50Hz)	Flan	ge Size 1	.32		Collector MV, IP 55				
No. of poles/	kW	Amp	Reel (m/ı	speed min)			Туре		K460/2710	K460/2713	K460/4522
rpm			d=2	000	d=30	000					
4	7,5	16,5	44	35	67	52	Nominal voltage	kV	6	10	20
6	5,5	12,7	29	23	43	34	Max. voltage	kV	7,2	12	24
8	3	9	22	17	33	26	N° rings		4	4	4
							Nominal amperage	Amp	600	600	600
		Continuous rating	Amp	300	300	300					
Motor wei	otor weight: 50 kg				Weight (basement included)	kg	190	210	350		

Drum dime	nsions		Approximate	Monospiral reel							
D	d	Е	Weight kg	Туре	Capacity (metres)						
6000	2000	100	1160	550.0/700.0 M2060	456 317 429 312 336	305					
6500	2500	120	1550	550.0/700.0 M2560	517 361 487 355 382	347					
6500	2500	120	1550	550.0/700.0 M2565	517 361 487 355 382	347					
7000	2500	150	2000	550.0/700.0 M2570	616 431 580 424 456	414					
7300	2500	150	2500	550.0/700.0 M2573	680 476 640 468 503	457					
7300	3000	150	2500	550.0/700.0 M3073	641 449 604 443 475	432					

These tables only give an indication of general capacity and size. Always ask Cavotec Specimas for a specific quotation.

Cable size				3x25 3x95 3x10 3x25		3x50 3x10
Outer diameter	~	mm	51,3 71,6	54,3 72,6	68	74,2
Amperage rating	~	Amp	130 281	105 240	137	172
Weight	~	kg	3.54 8.21	3.38 7.14	5.44	6.22

Cavotec Pull & Store System

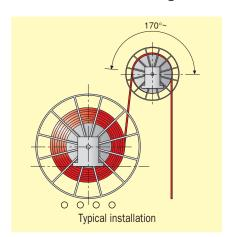
Cavotec Specimas Pull & Store reels are today working all over the world in about 1000 installations.

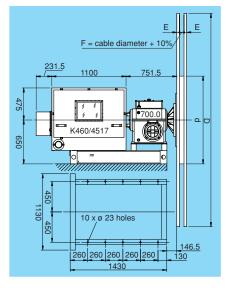
The system has provided a simple solution to the problem of cable overtensioning in high lift applications. The motorised Pull reel lifts the cable with constant reeling radius, while the Store reel collects the cable on the main drum.

By splitting the work to Pull and to

Store the cable on two separate torque units – each with even torque output – Cavotec Specimas introduced in 1977 a simple system for cable protection. The system becomes intrinsically safe, featuring an integrated over tension limitation, without the need for more sophisticated and sensitive torque control systems.

Standard Pull & Store configuration





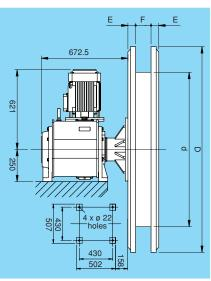
Store reel

Collector MV, IP 55			
Nominal voltage	6kV	10kV	20kV
N° rings	4	4	4
Nominal amperage Amp	600	600	600
Continuous rating Amp	300	300	300

Drum d	imension	S	Approximate	Store reel	Reeling	Reeling						
D	d	Е	weight (Kg)	Туре	Capacit	Capacity (metres)						
6000	2000	100	1160	300.0 M 2060	378	347	365	341	336	306		
6500	2000	120	1150	300.0 M 2065	454	417	439	410	404	368		
7000	2500	150	2000	550.0 M 2570	512	471	495	463	456	416		
7500	2500	150	2500	550.0 M 2573	565	519	546	511	503	459		
7300	3000	150	2500	700.0 M 3073	534	491	516	483	475	434		
8500	4000	180	4000	700.0 M 4085	686	631	663	621	612	559		

These tables only give an indication of general capacity and size.
Always ask Cavotec Specimas for a specific quotation.

Cable size		mm ²		3x95 3x16				
Outer diameter	~	mm	61	66	63	67	68	74
Amperage rating	~	Amp	220	268	178	220	143	178
Weight	~	kg	5,6	6,6	4,9	5,9	5,4	6,2



Pull reel

Drum di	mension	6		Approximate	Pull reel	Lifting					
D	d	Ε	F	weight (Kg)	Туре	Capacity (metres)					
1600	1200	40	120	50	40.0 P 1216	7	6	8	6	7	6
1900	1500	50	120	58	120.0 P 1519	17	14	20	16	18	15
2200	1800	50	120	65	120.0 P 1822	14	12	16	13	15	13
2400	2000	60	120	100	200.0 P 2024	26	22	30	24	27	23

^{*} The Pull & Store can also be driven by the CTC drive.

Comparison of cable tensions between Monospiral and Pull & Store reels

If the cable tension is not monitored and controlled it will vary in a reel application mainly due to the characteristics of the clutch, the reeling diameter and the inertia of the drum and cable. Below follows a comparison of Monospiral and Pull & Store application using the hydrodynamic torque units. The data used are for a normal application on a ship-to-shore crane.

Application data

• •	
Type of crane	Ship-to-shore crane
Cable	Panzerflex 11 kV
	diameter 58 mm
	weight 5,1 kg
Cable length	460 m
Speed	46 m/min
Acceleration time	5 s
Height of installation	20 m
Duty cycle (travel)	40 % ED

Monospiral reel

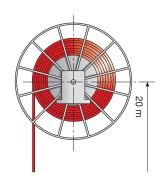
The diagram to the right shows the cable tension as a function of the number of turns of the cable on the drum in a monospiral application. In a monospiral reel with a constant drive the cable tension increases as the reeling diameter decreases. This varies also depending on the reeling or unreeling mode. As illustrated here it is not unsual that the maximum tension allowed on the cable is exceeded in a monospiral application - especially when there is big ratio between drum inner and outer diameter is large.

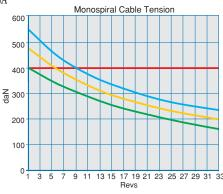
Pull & Store reel

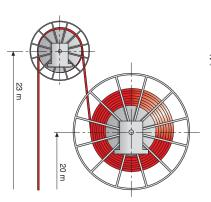
The diagram to the right shows the cable tension as a function of the number of turns of the cable on the drum in a Pull & Store system based on the same data as above. In the Pull & Store reel, the cable tension is limited mainly by the fact that the Pull reel lifts the cable on a constant reeling radius. It varies also depending on the reeling or unreeling mode and due to inertia of drum and cable. Through the use of a Pull & Store configuration it is possible to limit the maximum tension of the cable within the allowed limits, as shown in the diagram, without the need of sophisicated torque control.

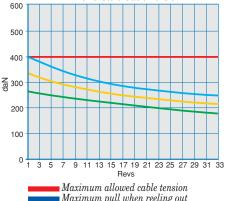


Pull & Store reels in action at Everglades Terminal, USA





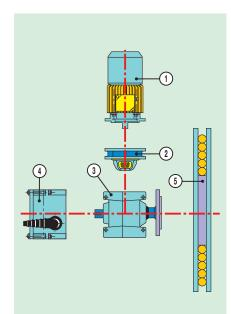




Pull & Store Cable Tension

Maximum allowed cable tension
Maximum pull when reeling out
Pull at constant speed
Maximum pull reeling in

Cavotec Torque Motor System



1 - Motor

Self-braking torque motor

2 - Pre-reducer

Mounted between torque motor and main gearbox to adapt motor torque and speed to required values.

3 - Gearbox

This is the basic component of the Cavotec Specimas system. It adapts motor speed and torque to the requirement of the applocation

4 - Collector

The purpose of the slipring assembly is to allow the reeling of the cable onto the drum without torsional strain.

Cavotec Specimas slipring assemblies are monobloc units, they are self-contained and fitted directly onto the torque unit shaft.

5 - Drum

Cavotec Specimas drums are of modular design, using standard components, offering a wide range of selections. Drums are manufactured from steel tubing and surface treated to withstand tropical and corrosive marine conditions.

Drums with small diameters are manufactured from sheet and are welded. Assembly bolts are in stainless steel. The Cavotec Specimas torque motor for cable reels has been designed to provide a nearly constant torque in reeling and unreeling mode. The system is also designed for continuous duty. The resulting mechanical cable tension could be compared to a hydrodynamic system. This has been obtained by using a torque motor with a very flat torque/slip curve. The motors are used up to maximum of \pm 400 rpm and, within this range, the torque fluctuation is approximatley 10%. Besides the motor

also influence the traction to which the cable is submitted. The Cavotec Specimas T-series gearboxes are designed with this in mind. They incorporate a monoshaft planetary gear which makes them highly reversable. The torque motors are equipped with an electro-magnetic brake and are servo-ventilated. The standard protect class is IP55 and is suitable for environment temperatures up to 40°C. Special ventilation and motor insulation are supplied for higher temperature ranges.

characteristics, the gearbox efficiency

Torque/slip diagram

-400 -300 -200 -100 0 +100 +200 +300 +400

Motor Speed (rpm)

Nominal Torque

Cavotec Specimas torque motor
Conventional torque motor

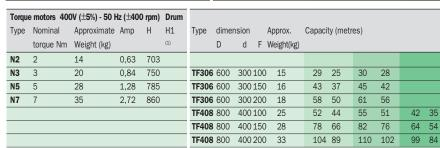
Typical torque motor reel application in a vertical cable reel installation in a steel mill.



Reducer T2 with torque motor

Nominal torque 109 Nm

Reduce	er T2		Reeling	speed (m	/min)	collector 600 V, IP55			
Туре	Reduction	Approximate	d=300	d=400	d=500	Туре	KA4512	KA0204	KA0304
		Weight (kg)							
T2.10	10,3	20	36	48	61	N° rings	11+P	3+P	3+P
T2.14	14,1	20	27	35	45	Nominal amperage Amp	25	50	90
T2.23	23,1	20	16	22	27	Continuous rating Amp			
						Weight (kg)	4	3,5	5



These tables only give an indication of general capacity and size.
Always ask Cavotec Specimas for a specific quotation.

Cable size		mmq	7x	12 x	4x	4x	4x	4x
			2,5	2,5	4	6	10	16
Outer diameter	~	mm	21,2	24,8	20	21,5	25,5	30
Amperage rating	~	Amp	24	24	33	43	60	80
Weight	~	kg	0,7	0,9	0,55	0,68	1,03	1,47

Reducer NT3 with torque motor

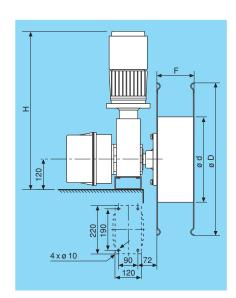
Nominal torque 290 Nm

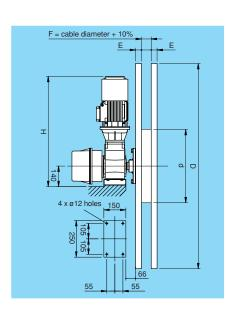
Reduc	er T3N	Re	eling spee	ed (m/min)	collector 600 V, IP55			
Type	Reduction	on Approximate	d=300	d=500	Туре	K12	K412	K424
		Weight (kg)						
NT3.0	9 9,3	24	40	67	N° rings	12	4	4
NT3.1	4 13,6	24	27	46	Nominal amperage Amp	30	120	240
NT3.2	3 22,8	24	16	27	Continuous rating Amp	16	60	120
NT3.2	3 29,3	24	12	21	Weight kg	9	7	8

Torqu	e motors 400)V (±5%) - 50 H	łz (±400	rpm)	Drum											
Туре	Nominal	Approximate	Amp	Н	H1	Type	dimer	nsion		Approx.	Capac	ity (metr	es)			
	torque Nm	Weight (kg)			(1)		D	d	Ε	Weight(kg)						
N2	2	17	0,63	575	625											
N3	3	18	0,84	620	670	M307	700	300	20	15	7	6	9	9		
N5	5	26	1,28	655	705	M309	900	300	20	17	16	14	20	18	13	10
N6	6	26	1,71	655	705	M510	1000	500	40	20	18	15	22	20	15	12
N7	7	30	2,72	730	780	M512	1200	500	40	24	31	27	36	34	25	21
N8.6	8,6	38	3,32	730	780	M514	1400	500	40	28	46	40	54	51	38	32
N10	10	45	3,63	855	905	M516	1600	500	40	39	64	56	75	71	54	46

These tables only give an indication of general capacity and size.
Always ask Cavotec Specimas for a specific quotation.

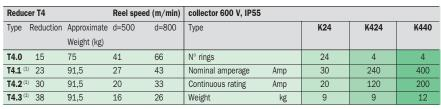
mm ²	7x	12 x	4x	4x	4x	4x
	2,5	2,5	4	6	10	16
mm	24	27	21	22	28	32
Amp	24	24	33	43	60	80
kg	0,7	0,9	0,55	0,7	1,1	1,5
mm	26	29	23	24	30	35
	Amp kg	mm 24 Amp 24 kg 0,7	mm 24 27 Amp 24 24 kg 0,7 0,9	mm 24 27 21 Amp 24 24 33 kg 0,7 0,9 0,55	mm 24 27 21 22 Amp 24 24 33 43 kg 0,7 0,9 0,55 0,7	mm 24 27 21 22 28 Amp 24 24 33 43 60 kg 0,7 0,9 0,55 0,7 1,1

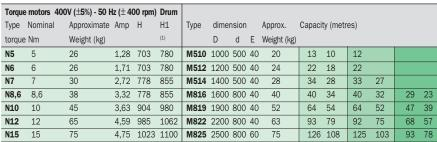




Reducer T4 with torque motor

Nominal torque 400 Nm





(1) with pre-reducer

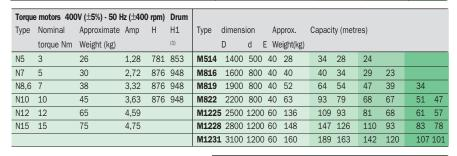
These tables only give an indication of general capacity and size.
Always ask Cavotec Specimas for a specific quotation.

Cable size		mm ²	18x	24x	4x	4x	4x	3x50
			2,5	2,5	16	25	35	3x10
Outer diameter	~	mm	31	35,6	31,2	37,1	40,3	46,7
Amperage rating	~	Amp	14,4	12,8	83	110	137	170
Weight	~	kg	1,27	1,67	1,47	2,16	2,72	3,4
Drum width F		mm	34	39	34	40	44	51



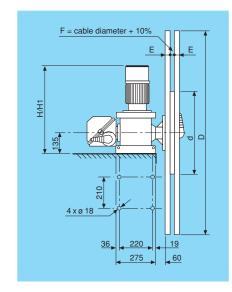
Nominal torque 1000 Nm

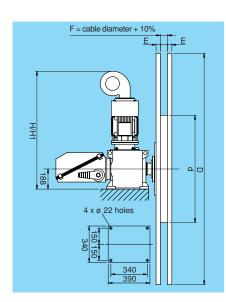
Reduce	er T5		Reel sp	eed (m/	min)	collector 600 V, IP55			
Туре	Reduction	Approximate	d=500	d=800	d=1200	Туре	K24	K440	K460
		Weight (kg)							
T5.0	21	193,0	30	48		N° rings	24	4	4
T5.1	32	207,5	20	32	48	Nominal amperage Amp	30	400	600
T5.2	43	207,5	15	24	36	Continuos rating Amp	20	200	300
T5.3	53	207,5	12	19	28				
						Weight (kg)	9	12	35



These tables only give an indication of general capacity and size.
Always ask Cavotec Specimas for a specific quotation.

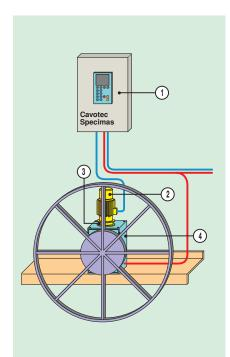
Cable	size		$\mathrm{mm^2}$	18 x	24x	4x	3x50	3x70	3x95
				2,5	2,5	35	3x10	3x16	3x16
Outer	diameter	~	mm	30,2	33,6	39	41	49,4	56,4
Amper	age rating	~	Amp	14,4	12,8	137	170	210	254
Weight	:	~	kg	1,27	1,68	2,72	3,4	4,7	6
Drum	width		mm	35	38	44	46	54	60







Cavotec Torque Control (CTC)



The Cavotec Specimas cable reel with CTC drive is the result of a technical cooperation between drive manufacturers and Cavotec Specimas. The CTC system achieves precise speed and torque control of standard maintenance-free squirrel cage motors. A slipping device between motor and gear-box is not needed.

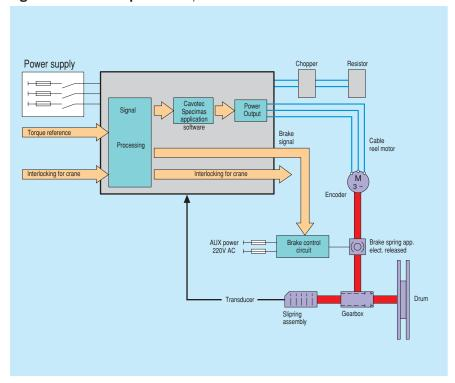
The Cavotec Specimas CTC driven cable reel allows an almost constant pull on the cable. In fact, by following the torque reference signal (see fig.1) computed on the basis of reeling variables – such as cable weight, reeled cable on the drum, acceleration or deceleration of the crane, position on the track – the CTC minimizes the pull on the cable.

Cavotec Specimas has also chosen to use oversized, not force ventilated, motors for reliability and for simplicity in system layout.

The result is a longer cable life and an increased reliability of the cable reel system.

- 1 CTC drive.
- 2 Standard squirrel cage electric motor. One or more motors can be used in parallel.
- **3 -** Pre-reducer and electromagnetic holding brake.
- 4 Main gear-box.

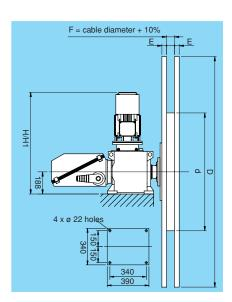
Fig. 1 – Cavotec Torque Control, CTC drive



Reducer T5 with CTC

Nominal torque 1000 Nm

Reduce	r T5		Reelii	ng spe	ed (m/	/min)	collect	or 750	V, IP5	5							
Туре	Reduction		d=500	0 d=8	00 d=	1200	Туре					K	24	K	440	P	(460
		W. (kg)															
T5.0	21	193,0	104	166	24	19	N° ring	S				2	.4		4		4
T5.1	32	207,5	68	108	16	62	Nomina	al ampe	rage		Amp	3	0	4	100		600
T5.2	42	207,5	52	83	12	24	Contin	uous rat	ing		Amp	1	.6	2	200		300
T5.3	53	207,5	41	65	97	7											
							Weight				kg	9	9		12		35
Torque i	motors 40	` '	•		. ,		Drum										
Matax		Motor		CTC	Н	H1	Type	dimen	sion	F	Approx.	Capaci	ty (metr	es)			
	torque	weight		output		(4)		_									
selection		(kg)	power	curren		(1)		D	d		W. (kg)						
1x3kW	20	20			759	831	M514	1400	500	40	20	34	28	24			
1x4kW	25	31			773	845	M816	1600	800	40	40	40	34	29	23		
2x3kW	2x20	2x20	7,5	18	759	831	M819	1900	800	40	52	64	54	47	39	34	
2x4kW	2x25	2x31	11	24	773	845	M822	2200	800	40	63	93	79	68	67	51	47
							M1225	2500	1200	60	136	109	93	81	68	61	57
							M1228	3 2800	1200	60	148	147	126	110	93	83	78
							M1231	L 3100	1200	60	160	189	163	142	120	107	101
											^						
							Cal	ole size			mm ²	18x 2,5	24x 2,5	4x 35	3x50 3x10	3x70 + 3x16	3x95 3x16
Thes	se table	es only	give a	an in	dicat	ion	Out	er diam	eter	~	mm	30,2	33,6	39	44,9	49,4	56,4
	eneral o	,	0				Am	perage r	ating	~	Amp	14,4	18,8	137	170	210	254
	ays ask			ecim	as fo	r a	Wei	ght		~	kg	1,27	1,68	2,72	3,68	4,70	6,00
spec	cific qu	otation					Dru	m width	F		mm	35	38	44	50	55	61

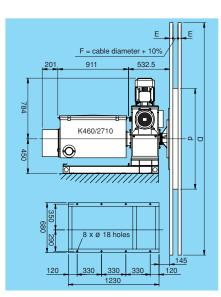


Reducer T6 (600) with CTC Nominal torque 2400 Nm

Reducer T6

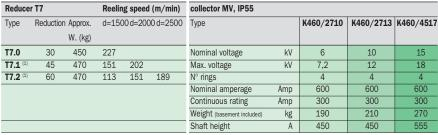
Туре	Reduction A	pprox.	d=150	0 d=20	00 d=2500	Туре					K460	/2710	K460	/2713	K460	/2715
	V	V. (kg)														
T6.0	33	350	200			Nominal	voltag	e				6	1	10		15
T6.1	46 3	364,5	143	190		Max. vol	Itage				7	7,2	1	12		18
T6.2	57 3	364,5	115	153	191	N° rings						4		4		4
						Nominal	ampe	rage		Amp	6	00	6	00	6	200
						Continuo	ous rat	ing		Amp	3	00	3	00	;	300
						Weight					1	.90	2	10	:	270
						Shaft he	eight			Α	4	50	4	50		555
_						_										
Torque m	notors 400V	/ (±5%)	•		om)	Drum										
Matau	Manadarat	Maken		CTC		T					0		\			
Motor	Nominal	Motor		Output		Type	dimer				Capac	ity (metr	es)			
	torque Nm			Current			D	d		W. (kg)						
1x7,5kW		50	7,5	18	891	M1546						180	247	178	208	
	60	62	11	24	891	M1550						219	299	216	299	
2x7,5kW		2x50	15	32	891		4600				240		225	163	191	
2x9kW	2x60	2x62	18,5	42	891						295		278	201	235	
						M2055					-	258	350	274	297	
						M2060					456		429	312		332
						M2560	6000	2500	120	1200	425	296	400	292	340	310
						C	able siz	, o		mm²	2~25	3x120	2×25	3x95	3x25	3x70
	an tobles	: only	OIVA :	an inc	lication	O.	1DIC 314	.6		1111111		3x25	3x10			3x16
of ge	eneral ca	apacit	y and	size.		Ou	ıter dia	meter	~	mm						
of ge		apacit	y and	size.			ıter dia				53,2	72,1 281	56,7 105	72,5	61,1 110	72,9 210
of ge Alwa	eneral ca	apacit Cavote	y and ec Sp	size.		An				Amp	53,2	72,1	56,7	72,5 240	61,1	72,9

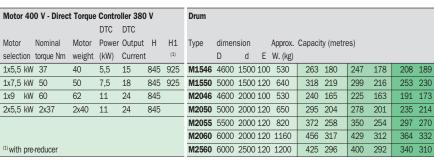
Reeling speed (m/min) collector 750 V, IP55



Reducer T7 with CTC

Nominal torque 4000 Nm





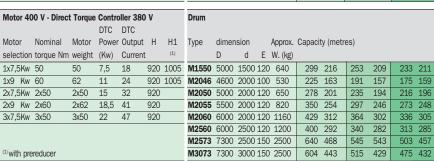
These tables only give an indication of general capacity and size.
Always ask Cavotec Specimas for a specific quotation.

Cable size		mm ²		3x120 3x25	3x25 3x10	3x95 3x16	3x25 3x10	
Outer diameter	~	mm	51,3	71,6	54,3	72,6	63,1	68,7
Amperage rating	~	Amp	130	281	105	240	110	210
Weight	~	kg	3,54	8,21	3,38	7,14	4,34	5,56
Drum width F		mm	55	75	58	76	67	72

Reducer T8 with CTC

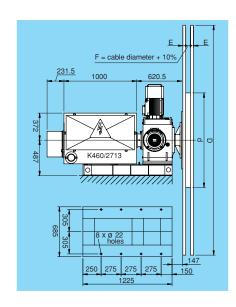
Nominal torque 6000 Nm

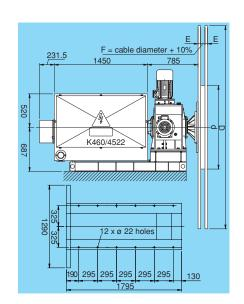
Reduce	r T8		Reeli	ng speed	l (m/mi	n)	collector MV, IP55				
Type Re	duction	Approx.	d=150	00 d=200	0 d=250	0 d=3000	Туре		K460/2713	K460/4517	K460/4522
		W. (Kg)									
T8.0	34	950	200				Nominal voltage	kV	10	15	20
T8.1 (1)	51	1000	133	178	223		Max. voltage	kV	12	18	24
T8.2 (1)	68	1000	100	133	167	200	N° rings		4	4	4
							Nominal amperage	Amp	600	600	600
							Continuous rating	Amp	300	300	300
							Weight	Kg	210	270	350
							Shaft height	А	522	600	670



These tables only give an indication of general capacity and size. Always ask Cavotec Specimas for a specific quotation.

Cable size		mm ²	3x25 3x10	3x92 3x25	3x25 3x10	3x70 3x16	3x35 3x10	3x50 3x10
Outer diameter	~	mm	54,3	72,6	63,1	74,8	68	74,2
Amperage rating	~	Amp	105	240	110	210	137	172
Weight	~	kg	3,38	7,14	4,34	5,56	5,44	6,22
Drum width F		mm	58	76	67	78	72	78









SWL: UNDER SPRE SWL: UNDER CARGO



Cavotec Spreader Reels

Container crane spreaders have a requirement for both electrical power and control signals.

These are typically supplied via a suspended multi-core electrical cable. This cable has historically been handled by a basket mounted on the spreader headblock. However the basket is not suitable for the higher lifting speeds of modern day cranes; this lead to the development of the spreader reel.

Cavotec Specimas spreader reels have been specifically developed for high speed, high duty container crane spreader cable applications.

They are typically mounted on the trolley, and there are three versions available to accommodate a wide range of space envelopes and application parameters.

For all the spreader reel versions described above, cable tension control is achieved through the use of a CTC drive system. Control systems of varying sophistication are available to accommodate most applications. Spreader reels are typically supplied with a plug and socket to facilitate quick cable replacement. Heavy-duty collectors provide long-term reliability with minimal maintenance requirements.

On the following page we show some examples of possible spreader reel configurations. Please note that these are only examples for illustrational purposes. For exact information please contact Cavotec Specimas or your local Cavotec company.

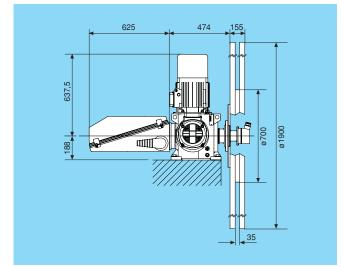


 $A\ Cavotec\ Specimas\ Spreader\ Reel\ in\ action.$

Monospiral Spreader Reel

The Monospiral Spreader Reel is the simplest and most economical version, consisting of a monospiral drum mounted directly onto a reducer as shown in the adjacent figure. Drums can be made from hot-dip galvanised mild steel or stainless steel.

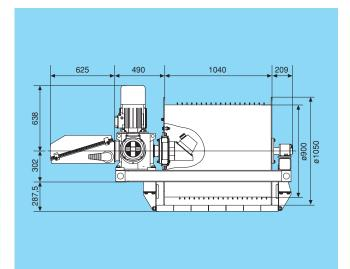
Reel version	Monospiral
Type code	T5.0.CTC (2x3kW).6 VM719-35G KV406/32/FCi/R
Cable type	Gore 42x2.5 mm ²
Cable dimensions	32.6 mm, 1.7 kg/m
Reeling length	57 m
Suspended length	62 m
Spreader speed	150 m/min
Spreader acceleration	0.63 m/s^2
Drive type	CTC - Cavotec Torque Control
Control mode	2 torque levels



LS Spiralised Spreader Reel

The LS Spiralised Spreader Reel is used when it is not possible to use a monospiral configuration due to height restrictions. A spiral guide reliably lays the cable horizontally on the drum, so there is no need for a sophisticated and potentially troublesome indexing device. LS drums are always made from stainless steel.

Reel version	LS Spiralised
Type code	T5.0.CTC (2x5.5kW).4 LS910-1040X KV44/FCi/R
Cable type	44x2.5 mm ²
Cable dimensions	37 mm, 2.28 kg/m
Reeling length	50 m
Suspended length	55 m
Spreader speed	180 m/min
Spreader acceleration	0.75 m/s^2
Drive type	CTC - Cavotec Torque Control
Control mode	Linear torque control

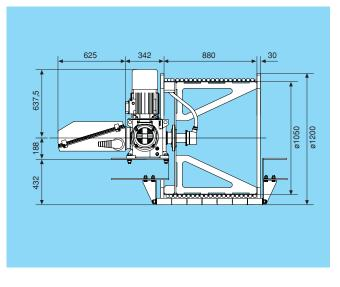


LSC Spiralised Spreader Reel

For applications with lighter cables, the LSC Spiralised Spreader Reel offers a less expensive and more compact alternative to the LS version.

Reel version	LSC Spiralised
Type code	T5.2.CTC (2x3kW).4 LSC1012-880X
	KV406/20/FCi/R
Cable type	24x2.5 mm ²
Cable dimensions	29.2 mm, 1.34 kg/m
Reeling length	57 m
Suspended length	62 m
Spreader speed	120 m/min
Spreader acceleration	1 m/s ²
Drive type	CTC - Cavotec Torque Control
Control mode	Linear torque control

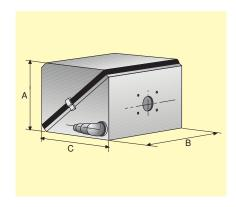
The tables on this page only give an indication of general capacity and size. Always ask Cavotec Specimas for a specific quotation.



Collectors 600V / 1 kV

Cavotec Specimas collectors are made as separate sub-components and are interchangeable since the mounting flange for all torque units and gearboxes are standardised.

All collector housings are made in stainless steel and can be opened upwards or sideways due to their diagonal opening. Standard protection class IP55 but higher grades can also be supplied on request. All Cavotec Specimas collectors can be fitted with anti-condensation heating elements and with rotary cam limit-switches. Rings are available for nominal amperages of 30, 60, 120, 240, 400, 600 and 1200 Amps. Special non-standard ring configurations



or combinations with hydraulic swivels or fibre optic rotary joints can be supplied on request.

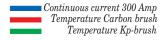
Туре	Nominal	Continuous	Nominal	Max. cable	Dimens	sions (mr	n)
Amperage	Amperage	Amperage	Voltage	size (mm)	Α	В	С
K 12	30	10	600	2,5	242	370	242
K 24	30	10	600	2,5	271	456	359
K 37	30	10	600	2,5	275	456	461
K 412	120	60	600	25	242	370	242
K 424	240	120	600	35	242	370	242
K 440	400	200	1000	70	272	456	272
K 460	600	300	1000	240	382	642	377
K4121	1200	600	1000	2 X 240	487	788	480

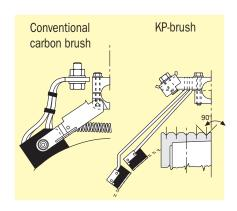
KP Brush

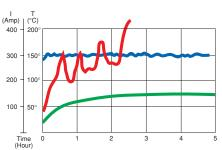
Stand still slipring applications often require a high degree of derating of the current capacity of conventional carbon brushgear. Increasing the physical size of the brushes is not always a solution, since the actual contact area does not increase proportionally. Cavotec Specimas has overcome this problem by developing a multicontact brushgear which has effectively doubled the capacity. This is achieved by a division of the brush into independent sections, thus ensuring an increased effective contact area.

The diagram shows a comparison between a conventional brushgear (BG) and a

a conventional brushgear (BG) and a multi-contact brushgear (KP) of the same physical size carrying 300 Amp continuous.

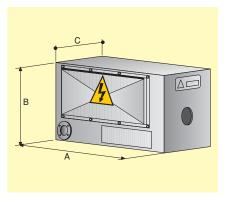






Medium voltage collectors 6, 10, 15, 20 kV

Cavotec Specimas high voltage collectors are also made as separate sub-components and are all interchangeable since the mounting flange for all torque units and gearboxes are standardised. All collector housings are made out of stainless steel. Standard protection class IP55 but higher grades can also be supplied on request. All Cavotec Specimas collectors can be fitted with anti-condensation heating elements and with rotary cam limit-switches. The collectors can easily be combined with a series of standard fibre optic rotary joints, either accumulator type or prism type for unlimited revolutions. Nominal voltages are 6kV, 10kV, 15kV and 20kV.



Non-standard ring configurations and special interlocking devices can be supplied on request.

Туре	Nominal	Continuous	Nominal	Max.	Dimensions (mm)		
	Amperage	Amperage	Voltage	voltage	A	В	С
K460/2710 - 6kV	600	300	6000	7200	850	573	730
K460/2713 - 10kV	600	300	10000	12000	1000	697	746
K460/4517 - 15kV	600	300	15000	18000	1100	925	1096
K460/4522 - 20kV	600	300	20000	24000	1450	1110	1200

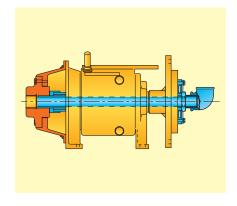
Swivels

Cavotec Specimas can supply swivels for amy fluid for most of the standard torque units and gearboxes. These are made as independent sub-components which can easily be mounted inside the shaft and on the standardised rear mounting flange of the torque units.

All parts are either stainless steel or other non-corrosive material. Standard sizes are 1" and 2".

Working pressure for standard units is 10 bars; swivels for higher pressure and for hose sizes up to 6" are available on request.

Size	Torque unit/	Max	End fittings
	Gear boxes	Pressure (bar)	(Female)
1"	10.0/T3	10	1" Pipe thread
2"	20.0/T/I	10	2" Pine Thread



Fibre optic rotary accumulator (GFO)

In recent years optical signals are more and more frequently used in ports and terminals. Composite cables including both medium voltage cores and fibre optic bundles are common. To address these needs, Cavotec Specimas has developed a fibre optic rotary accumulator. The design is heavy-duty and made for rugged environments. The system can also be used as a stand alone rotary accumulator when the reel is equipped with fibre optic cable only. The housing is made of stainless steel, and includes anti-condensation heating element and rotary limit switches. The signal transmission is uninterrupted, so the only losses are due to the fibres and connectors themselves.

With a fibre length of about 15 m in the rotary connector, fibre dimming can be disregarded. For the rotary accumulator, including bilateral connections, a dimming of less than 3 dB is to be taken into account. The connection is made on both sides via plug connectors in the fixed and rotating terminal boxes.

Terminal strip and coupling bushings are included.

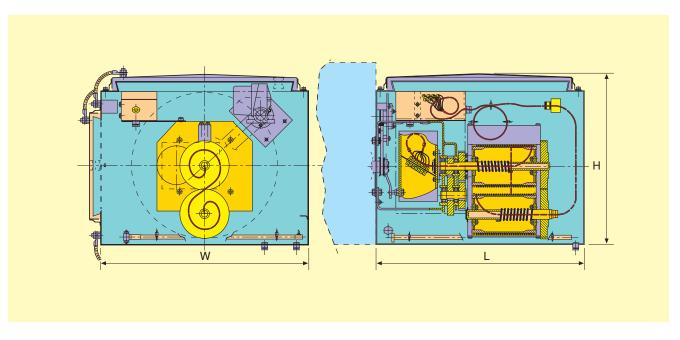
Technical data:

Operational temperature	-25°C to 60°C
Humidity	max 90% relative humidity,
	no surface condensation
Max cable reel drum revolutions	40/50/70/110
Fibre type	any commercially available
	fibre can be fitted
Normally requested fibres are	single mode 9/125 μm
	multi mode 50/125 μm
	multi mode 62,5/125 μm
Standard number of fibres are	2/4/6/8/10/12/14/18/24
Connectors most commonly used are	ST-PC with ceramic ferrule
	or FC-PC with ceramic ferrule.
	Other type delivered on request



EELS024

No. turns	No. fibres	L	W	H
40	Up to 12	650	650	530
40	Above 12	750	680	653
50	Up to 12	650	650	530
	Above 12	750	680	653
70	Up to 12	750	650	530
	Above 12	850	680	653
110	Up to 12	900	650	530
110	Above 12	1000	680	653

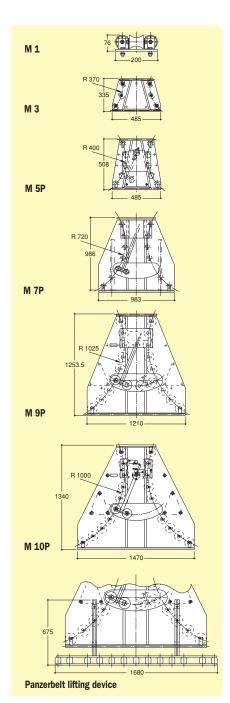


Cable guides

Cable guides are used both in horizontal and vertical applications.

In **horizontal** applications, they are essential in both modes of operation, i.e. reeling and unreeling, to ensure that regular laying of the cable is achieved. The cable guide is normally fitted with devices to sense crane location in respect to center feed point (left/right), slack cable and overtension.

In **vertical** applications it normally depends on the type of drum and its mounting wether a guide is used or not. If the drum is not of a monospiral type (i.e. semi wide or wide), it is recommended to use a guide below the drum to guide the cable centrally onto the drum and to absorb shocks and sway from the cable.



Туре	Horizontal	Vertical	LV cable	MV cable	Weight
	application	application	ø max mm	ø max mm	kg
M 1			80	80	4
M 3	•		30	25	8
M 5 P	-		42	35	20
M 7 P	•		76	63	71
M 9 P	-		97	89	91
M 10P	•		97	89	105
Panzerbelt lifting device		(Optional	for M7P, M9P	, M10P)	15

Kawasaki Container Terminal Japan



The Cavotec Specimas Service

Producing high quality products is one matter. Servicing them in such a way that they always perform to the highest standard during their whole life time is quite another. We provide 24/7 hrs assistance for mounting, commissioning, upgrades, repairs and training. Here at Cavotec Specimas we take great pride in the high level performance of our manufactured products. This is why we have a top grade specialised service team to support our customers wherever and whenever this is required. The Cavotec Specimas Service Team is operates all over the world through our own sales companies and distributors located in 30 countries. When you need us, we will be there to help you!



- 1 Replacement of a damaged slipring unit on an offshore application in Qatar, at +48 deg. C
- 2 This electromagnetic cable reel is being commissioned in Korea for a compost plant application
- 3 One of our drums during erection on a harbor application in Singapore
- 4 The commissioning of a giant hose reel for Madrid metropolitan tunnel drilling.
- 5 Our service team at minus 30 deg. C in Northern Canada commissioning a DTC reel for a log handling application











At work around the world

Cavotec Specimas equipment and technology is at work around the world in very diverse operating environments, from ports and terminals to offshore and energy and from mining and tunnelling to marine industry and shipyards. The pictures on these two pages show some typical examples of our equipment at work around the world.



 $Cavotec\ reel\ mounted\ on\ a\ maritime\ power\ supply\ application$



Cavotec Specimas reel in action in the Port of Dubai



 $Panzerbelt\ application\ at\ work\ in\ the\ Port\ of\ Singapore$



 $A \ Pull \ \& \ Store \ reel \ application \ at \ Copenhagen \ Port, \ Denmark$



 $Cavotec\ reel\ and\ Panzerbelt\ working\ together\ at\ a\ port\ installation$



 $Cavotec\ reel\ at\ work\ in\ a\ Swedish\ mine$



 $Panzerbelt\ in\ action\ at\ Southampton\ Port,\ UK$



 $Pull \ \& \ Store \ reels \ at \ work \ at \ Everglades \ terminal, \ USA$



 ${\it Cavotec \ reels \ at \ work \ on \ a \ Stena \ Line \ High \ Speed \ Ferry}$



 ${\it Cavotec\ Caddy\ mounted\ reel\ in\ action\ at\ Frankfurt\ Airport,\ Germany}$



 ${\it Giant\ tunnelling\ reels\ for\ the\ San\ Gothard\ tunnel,\ Switzerland}$



 ${\it Cavotec \ reels \ in \ action \ at \ Port \ of \ Los \ Angeles, \ USA}$



 ${\it Cavotec \ reel \ on \ a \ surface \ drilling \ machine, \ USA}$



 $Cavotec\ reel\ and\ connector\ at\ work\ on\ a\ drilling\ rig,\ Sweden$

